
High-Performing Networks:

Unlock the Secrets to Value-Based Excellence

April 1, 2025 | 2-3 PM ET





A Conversation Featuring:



Blair Mohney Director, Product Marketing





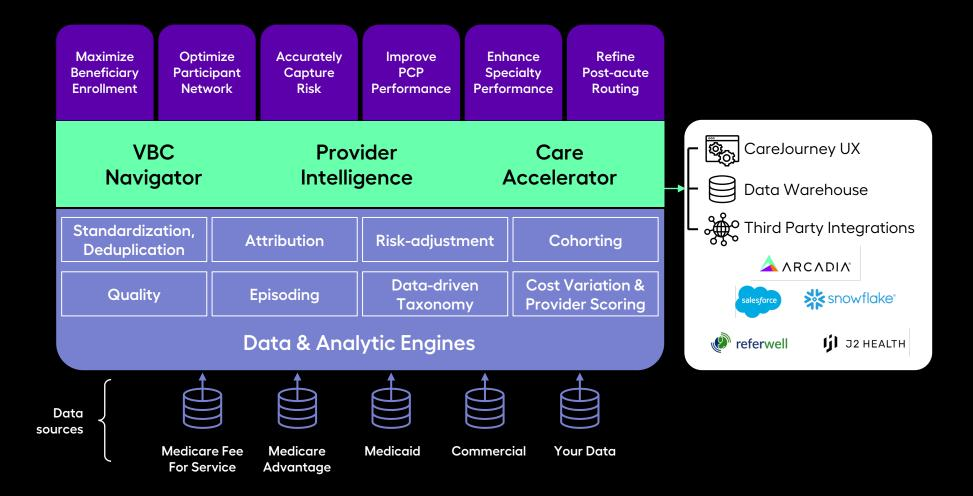
Luke Hansen, MD Chief Medical Officer





CareJourney by Arcadia: Data + Analytics Platform

Comprehensive benchmark data to power use cases where you need it





Poll Question

Would you characterize your network as high performing?

Yes CHOOSE No Don't have a clue!





ONE

How do we define a high performing network?

Many conceptual models frame varying definitions of healthcare success – reflecting the diverse stakeholders in the industry.

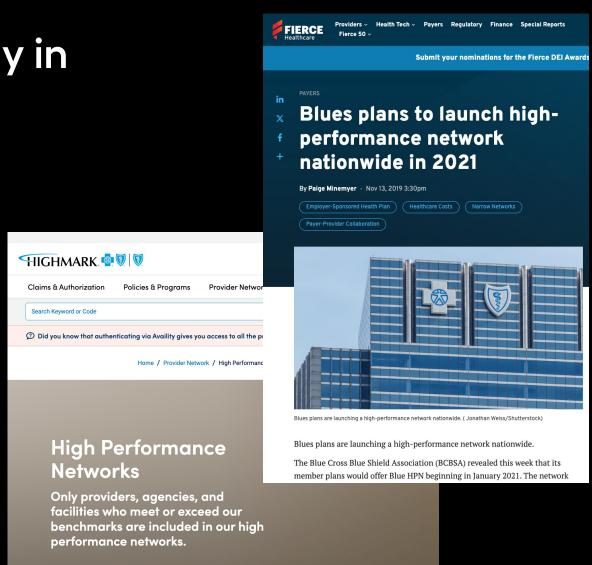




Organizations interpret high performing networks differently in the "wild"

"Providers in a true high-performance network consistently deliver both lower costs and higher quality through care that is patient-centered, evidence-based, appropriate and coordinated."

"A curated network, built through data, technology, and partnerships with high value physicians, hospitals, ancillary providers, and other caregivers (brick and mortar, homebased, and virtual). These providers are deemed high performing based on their ability to consistently deliver high-quality, cost effective, member focused, collaborative care."





The common thread of high performing networks:

- Ensure access to sufficient care without adverse clinical outcomes
- 2. Provide an experience of care that provides even complex patients an experience of being known and respected
- Provide access to the best care in the region

To facilitate this, high performing networks are **always** grounded in **data** and measurement.



The right data drives success

Complete, multi-LOB, reliable granularity required

Provider Overview

Affiliation

- Years of experience
- Primary place of service
- HCC risk score
- Panel size

Practiced Specialization

- Specialty
- Subspecialty
- Top episodes

Performance on Cost & Quality

- Episodic cost
- Episodic avoidable complications

- Specialty-specific quality
- Episodic adverse outcomes

K -

Network Relationships

- High quality providers
- In-network providers

*Informed by third party data



The same ingredients comprise different HPN recipes



Key Ingredients For a High Performing Network





Primary Care



Specialty Care




+

Facilities

Fulfillment Supports



See it in ACTION.





Want to Learn More?

PI: 6274950185							
Carlisle,		PROVIDER GROUP (BILLING NPI) AFFILIATION				Panel Size ①	1,228
Amelia		PROVIDER ADDRESSES ① © 2032 Davisson Dr. Indianapolis, IN 46225 Sample CESA				Average HCC Score ①	0.890
	Years of Experience					24	
Orthopedic Surgery Subspecialty: Adult Reconstructive Orthopedic Surgery ①						Cost Score ①	Quality Score ①
		 2032 Davisson Dr, Indianapolis, IN 46225 Sample CBSA 				5/5	5/5
olume Cost Efficiency	Quality		Referrals	Procedures		CBSA FOR AVE	RAGE: Evansville, IN-KY (
sode type: Conditions	Quality		Referrals	Procedures		CESA FOR AVE	
	Quality			Procedures			
sode type: Conditions	Quality Number of Episodes	Attribution Share of Total Episodes	Referrals CBSA Average of Number of Episodes	Procedures CBSA Total Number of Episodes	CBSA Market Share		Volume CBSA Perco
ode type: Conditions	Number of	Share of Total	CBSA Average of Number of	CBSA Total Number		Volume in CBSA Range	Volume CBSA Perco
	Number of Episodes	Share of Total Episodes	CBSA Average of Number of Episodes	CBSA Total Number of Episodes	Share	Volume in CBSA Range (Volume CBSA Perco View Rep in CBSA Range 1119
node type: Conditions	Number of Episodes 1,189	Share of Total Episodes 63.65%	CBSA Average of Number of Episodes 65	CBSA Total Number of Episodes 7,064	Share 16.83%	Volume in CBSA Range (Episode Volume 11 AVC 65	Volume CBSA Pero View Rep In CBSA Range
sode type: Conditions	Number of Episodes 1,189 60	Share of Total Episodes 63.65% 3.21%	CBSA Average of Number of Episodes 65 41	CESA Total Number of Episodes 7,064 1,107	Share 16.83% 5.42%	Volume in CBSA Range (Episode Volume 11 AVG 65 13 40 AVG 61 40 AVG 61	Volume CBSA Perco View Rep In CBSA Range 1189 1189 240

Explore a provider profile with episode of care performance - Type **"YES"** into the chat!



Watch our past discussions, featuring experts across the healthcare industry, to master your analytics strategy, grow and develop a high-performing network, and achieve success in value-based care and beyond. <u>Access here</u>



A DISCUSSION

Questions & **Answers**



Luke Hansen, MD Chief Medical Officer





Thank You!

Reach out to connect with us at info@carejourney.com

